

भारतीय विमानपत्तन प्राधिकरण

AIRPORTS AUTHORITY OF INDIA (A Category - 1 'Mini Ratna' Public Sector Enterprise) Eastern Region, NSCBI Airport, Kolkata-52

ADVT. NO. 10/2024/APPRENTICE/GRADUATE/DIPLOMA/ITI/ER

Notification for Engagement of Graduate/Diploma/ITI Apprentices (under Apprentices Act, 1961) for year 2024-25 in Airports Authority of India, Eastern Region

Airports Authority of India (AAI) (Schedule – 'A' Miniratna Category-1 Public Sector Enterprise) was constituted by an Act of Parliament and came into being on 1st April, 1995 by merging erstwhile National Airports Authority and International Airports Authority of India. The merger brought into existence a single organization entrusted with the responsibility of creating, upgrading, maintaining and managing civil aviation infrastructure both on the ground and air space in the country.

Airports Authority of India, Regional Headquarter (Eastern Region) is inviting applications for Apprenticeship Training Program in RHQ and various airports in Eastern Region for the year 2023-24. During the period of Apprenticeship, the candidates are governed by Apprentices Act 1961 (as amended in 1973 and till date) and commensurate policies/rules of the organization.

A. Details of posts and qualifications (No. of posts are tentative that can be reduced/increased):

SI. No	Discipline	No. of Seats	Duration of Training	Monthly Stipend	Locations/ Airports of Apprenticeship Training under Eastern Region
1.	Graduate	45	01 Year	1. Rs. 15000/- (Graduate	 RHQ(ER) Berhampur Bagdogra
2.	Diploma	50	01 Year	Apprentices) 2. Rs. 12000/- (Diploma) Apprentices)	 Bhubaneswar Cooch Behar
3.	ITI Trade(Computer Operator Programming Assistant, Electrical, Mechanic, Electronics)	40	01 Year	Rs. 9000/-	 Deoghar Gaya Jharsuguda Patna Pakyong Port Blair Raipur Ranchi

<u>Last date of application: 31/10/</u>2024 (please read the general instructions carefully before applying)

B. Educational Qualification:

- 1. <u>Graduate & Diploma</u>: Candidates should possess full time (regular) four years degree or three years (regular) diploma in Engineering in any of the above-mentioned streams, recognized by AICTE, GOI.
- 2. <u>ITI Trade</u>: Candidates should possess ITI/NCVT certificate of the above-mentioned trades from institutes recognized by AICTE, GOI.

C. Conditions:

- 1. Apprentices shall have to undergo Apprenticeship training at notified Airports/Establishments. The allocated airport/station/unit will be final; no change in place of training will be done.
- **2.** As per the provisions of the Apprentices Act, 1961 as amended from time to time, candidates who have already completed their apprenticeship or terminated their apprenticeship midway or are pursuing in other organizations or in AAI with the same qualification level, shall not be eligible for engagement as apprentice.
- **3.** As per the Apprentices Act, 1961, candidates who had apprenticeship training/job experience for a period of 1 year or more after the attainment of essential qualifications, shall not be eligible for engagement as apprentice.

D. Eligibility Criteria:

- 1. Only Indian Nationals <u>under the Eastern Region</u> are eligible.
- 2. Candidates passed degree/diploma in 2022 or after 2022 are eligible.
- **3.** Age limit: Maximum Age is 26 years as on <u>**31**</u>/<u>**07**</u>/<u>**2024**</u>. ((Relaxation in upper age limit for categories like SC/ST/OBC/PWBD etc. as per Govt. of India guidelines is applicable)

E. Mode of Selection:

- **1.** Provisional selection of the candidates would be merit-based in the qualifying examination.
- 2. The shortlisted candidates will be called for Interview/Document verification through their registered email IDs only.
- **3.** The final selection will be based on Interview/verification of certificates and submission of Medical Fitness Certificate at the time of joining.
- **4.** The selected candidates will be posted preferably at the given locations in Eastern Region based on their registration location (in portal).

F. General Instructions:

- 1. The interested candidates are required to apply through BOAT/RDAT's web portal https://nats.education.gov.in (graduate/diploma apprentices) and www.apprenticeshipindia.org (for ITI Trade) by finding establishment Airports Authority of India –RHQ ER, Kolkata (EWBPNC000015 /) and click the apply button in the next page. After successful application, the message "Successfully applied for the training position. Based on availability, you will be contacted by the establishment" will appear.
- 2. Candidates should register themselves with the concerned portal (NATS/NAPS/RDAT) prior to applying for apprenticeship training in AAI without fail. Correspondence/Communication in any other manner will not be entertained.
- **3.** No TA/DA will be provided.

- **4.** The number of candidates to be engaged is indicative and may undergo changes without any further notification.
- 5. During the period of apprenticeship, candidates will be governed by the Apprentices Act, 1961 (as amended in 1973 and till date) and the policies/rules of the organization.
- **6.** Reservation for SC/ST, OBC and EWS as applicable will be followed, however, in case of non- availability of candidates in reserved category it will be filled from other reserved categories/general categories.
- 7. Airports Authority of India has no obligation to give regular employment to Apprentices. They shall have no right to claim regular employment from AAI on the basis of this apprenticeship at any point of time. This training program shall not create any liability on AAI for providing any job to the Apprentice. AAI management does not take any responsibility for any sort of employment/placement.
- 8. The decision of Management will be final and binding on all candidates on all matters relating to eligibility, acceptance or rejection of the applications, mode of selection, cancellation of the selection process either in part or full, etc. No correspondence will be entertained in this regard. Filling up of the seats is solely at the discretion of the management based on suitability of candidates and no claim will entertained, if some of these seats are not filled due to unsuitability/insufficient number of candidates.
- **9.** AAI Management does not take any responsibility to reply to the candidate / organization for non-selection /non-issuance of call letter.
- **10.** It shall be the sole responsibility of the candidates to get their profile verified from the respective regional Board.
- **11.** Candidates applying for more than one discipline will not be considered and their application will be rejected.
- **12.** No Application Fee is being charged.
- 13. The candidature of the applicant would be provisional, subject to verification of all certificates and submission of certificate of Medical Fitness (to be obtained only from a Government Medical officer/Medical Officer of a Government Undertaking) at the time of joining.
- **14.** At any stage of selection process, if it is found that the candidate has furnished false or incorrect information, then the candidature/engagement of the candidate is liable to be cancelled.
- 15. For BOAT/Portal <u>www.mhrdnats.gov.in</u> related queries please email or reach out to -Eastern Region Students, Email: <u>admin@boatnr.org</u>, <u>info@boatnr.org</u> Phone 0512 2584056/2584057/2580349. For any ITI trade related clarification/queries candidates may contact via e-mail <u>apprenticeship@nsdcindia.org</u> or log on to <u>www.apprenticeshipindia.org</u>
- **16.** In case of any dispute, **English version** of notice and communication will be treated as valid.

PROCEDURE FOR ENROLLMENT IN NATS PORTAL

A candidate should possess any of the following qualifications to enroll himself/herself as an apprentice:

- 1. Graduation
- 2. Diploma

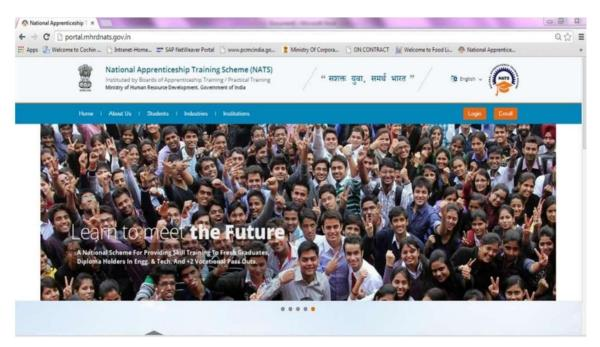
Checklist for Enrollment:

Candidates should have the following details ready to complete the enrollment process:

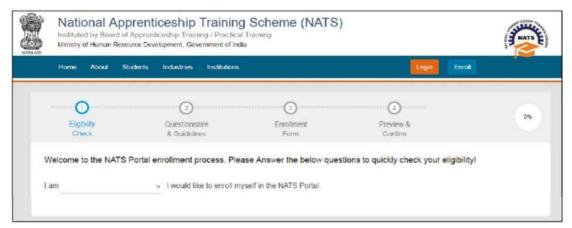
- 1. University Reg. No./Roll No./Enroll. No.
- 2. Final Degree/Diploma Certificate/Consolidated Mark sheet (Scanned copy for uploading: Format: PDF, Size: Less than 1MB)
- 3. Name of College/University
- 4. Percentage of marks or CGPA
- 5. Branch of study
- 6. Month and year of Passing
- 7. Aadhar Card Number
- 8. Bank details
- 9. Valid personal E-mail ID & Mobile No. (Will be required to send/verify OTP)
- 10. Passport size photograph (Scanned copy for uploading: Format: JPEG, Size: Less than 1MB)

Steps for Enrollment:

1. Logon to website portal.mhrdnats.gov.in and Click on "Enroll" tab.



 The page appears with Eligibility Check (1), Questionnaire & Guidelines (2), EnrollmentForm (3) and Preview & Confirm (4) sections as shown below:



3. In the **Eligibility Check (1)** section, select "**Student**" from the drop-down list. Then other student related questions appear. Answer the questions related to eligibility check for the NATS programme.

Eligibility Check		stionnaire uidelines	Enroliment	Preview & Confirm	0%
	S Portal enrolim	nent process. Please	Answer the below quest	tions to quickly check your eligibility!	
I am a Student	✓ I we	ould like to enroll myse	If in the NATS Portal.		
1	∽ my	~ (W	thout backlog) in the year	2016 -	

- **4.** If you are eligible for the programme, the **'Congrats! You are eligible to enroll'** message appears.
- 5. If you are not eligible for the programme, the 'Sorry! You are not eligible to enroll this apprentice Programme' message appears.
- 6. Ensure that you have the mandatory documents and click 'I've above data'. The 'Let's Get Started' area is displayed.
- **7.** In the **Primary Email ID box**, type your valid Email ID and click **Send OTP**. The One Time Password is sent to your Email Id.
- 8. In the One Time Password text box, type the password received on your Email ID and then click "Continue". The e-mail ID is now verified.
- **9.** Then a **Mobile Number box** appears, enter your Mobile Number. The One Time Password is sent to your mobile number. Please enter the OTP in the box and click **"Continue".** The mobile number is verified now.
- **10.** Type your name in the **Name of the Student** field (as per certificate/marksheet) and type a password in the **Setup a Password** and **Confirm Password** fields.
- **11.** In case you are unable to complete the process of enrollment, you can login by using the Email ID and password to complete the process of enrollment later.
- **12.** To view the password as you type, click Show Password, and to hide the password, click Hide Password.
- 13. Click "Save and continue". The Questionnaire & Guidelines (2) section appears.
- 14. Read the guidelines, required enrollment documents and the terms and conditions and then select the By clicking this box I agree to the above Terms and Conditions

checkbox.

15. Click "Agree and continue" .The Enrollment Form section appears with Personal Information, Education Details and Training Preferences tabs.

	stionnaire Envolment buidelines Form	Preview & Confirm
Personal Information	Educational Details	ning Preferences
Basic Information		
Upload	asa man 300 Missan any, ba upisadad) Fadharr's Nama	Molher's Name
NTHNPP	r autor s reams	
Celes of Birth Octuber Octuber Octuber Others Others Others	*Aadhar oard Number *Upload Dooument (Novt. ID Card) Not Austrations Upload (Te Args FOT and the number of this an only te of	· · · · · · · · · · · · · · · · · · ·
Community	-Minority Community	If yes, then specify
-Select an option-	Yes No	-Select an option- v
Person with Disebility		
Communication Inform	ation	

16. On the Personal Information tab, type or select the required details.

17. Click Save and continue. The Educational Details tab appears.

Eligibility Check Question & Guila	nnake Enrollment eines Porm	Preview & Confirm
Personal Information	Educational Details	ng Proforences
Type of Graduation Graduation after(10 + 2)	· Graduation after Diploma	
Graduate		
State in which the University belongs	"Name of the University	"University Regn.No/Roll No/Enrol No
-Select an option-	-Solect an option	~
Type of Graduation Graduation after(10 + 2) Graduate	· Graduation after Diptoma	
	'Name of the University	"University Regn.Notifioll No/Enrol No
State in which the University belongs		
State in which the University belongs -Select an option	-Select an option	•
-Select an option-		•
-Select an option-	"City/District in which College belongs	✓ Name of the College
Select an option State to which College belongsSelect an option	City/District in which Cellege belongs ··Select an option	V Name of the College V V

- **18.** On the **Educational Details** tab, type or select the required details. **Upload qualifying degree/ diploma/ provisional certificate.**
- **19.** Click **Save and continue**. The Training Preferences tab appears. On the **Training Preferences** tab, type or select the required details.

Eligibility Check	Guestionnaire & Guidelines	Enrolment Form	Preview & Confirm	
Personal Information	555 Educational Defails	Training	Preleiences	
Preference of Train				
Choice of Establishments	Field & Area o	of Interest		
		of Interest	1	
		ig(Oil Refinery)	I	
Manufacturing Construction	Processin	ng(Oil Refinery) vare)		
Manufacturing Construction	Processin IT (Hardw IT (Softwa	ng(Oil Refinery) vare)		
Manufacturing Construction Automobile Communication	Processin IT (Hardu IT (Softwi Services)	ng(Oil Refinery) vare) are)		
Manufacturing Construction	Processin IT (Hardw IT (Softwi Bervices) Services	ng(Cil Refinery) vare) are) Hospital & Health Care)		

20. Read the Declaration given at the bottom of the page, and then select 'By clicking this

box I	agree to	the	above	Terms	and	Conditions'	check box.
-------	----------	-----	-------	-------	-----	-------------	------------

Declaration	
	ion of Mother Name mobile number (validated through OTP) hereby declare that the above statements are true and correct to the be o declare that I am an Indian Citizen, and will sincerely abide by the rules and regulations of the Apprentices Act monitored by BOATs
By clicking this b	ox I agree to the above Terms and Conditions
Save & Preview	

- 21. Click Save and Preview. The Preview & Confirm section appears.
- 22. Check all the entered details and click Submit. The enrollment is completed and the Enrollment Successful page appears with your Email ID, User ID and Password details.
- **23.** To print the enrollment details, click **Print**.
- 24. Click Close & Continue. The Login page appears as given below. Candidates can log on the NATS Portal with the enrollment details shown in the printout.

PROCEDURE TO APPLY FOR APPRENTICESHIP TRAINING IN AIRPORTS AUTHORITY OF INDIA

- **1.** Logon to NATS Portal using your User ID/E-mail ID and password obtained after enrollment.
- 2. In the home page Click on "Establishment Requests" Tab And Select Option "Find Establishment" from Drop Down Menu.



3. Once you click on "Find Establishment", below page appears with two "Search Criterions" i.e. Options to Search by 1) Preferences and 2) Establishment Name.

National Apprenticeship Training Scheme (NATS) Instituted by Board of Apprenticeship Training / Practical Training Ministry of Education, Government of India							
e Commu	inication 🗸 🕺 Employment 🗸 🍈 Apprenticeship	∽ ′ Est	ablishment	Requests ~	∣ Help ~		
Establis	shment						
G Search Esta	ablishment List						
By erences	Establishment Name						
rch R	eset Back						
Graduate	ARCHITECTURE, AUTOMOBILE ENGINEERING, CIVIL ENGINEERING, COMPUTER SCIENCE AND ENGINEERING, ELECTRICAL AND ELECTRONICS ENGINEERING, ELECTRONICS & COMMUNICATION ENGINEERING, INFORMATION TECHNOLOGY, MECHANICAL ENGINEERING	Central	SOUTHERN REGION	TAMILNADU	KANCHEEPURAM	Apply	
Graduate	MECHANICAL ENGINEERING (AUTO)	Central	NORTHERN REGION	PUNJAB	AMRITSAR	Apply	
Graduate	ACCOUNTS & AUDITAERONAUTICAL ENGINEERING ARCHITECTURE AUTOMOBILE ENGINEERING CONL ENGINEERING, COMMUNICATION ENGINEERING COMPUTER SCIENCE AND ENGINEERING, ELECTRICAL ENGINEERING, ELECTRONICS & COMMUNICATION ENGINEERING, INFORMATION TECHNOLOGY (OTHERS	Central	NORTHERN REGION	DELHI	SOUTH WEST DELHI	Apply	
	Institute Ministry Establis Cestabli	Instituted by Board of Apprenticeship Training / Ministry of Education, Government of India Communication V Employment V Apprenticeship Establishment Establishment Communication V Employment V Apprenticeship Communication V Employment V Apprenticeship Establishment Search Establishment Communication V Establishment List Communication V Establishment Name ts Authority of India Communication V Establishment Name Search V Establishment Name Sear	Instituted by Board of Apprenticeship Training / Practice Ministry of Education, Government of India	Instituted by Board of Apprenticeship Training / Practical Training Ministry of Education, Government of India Communication V 1 Employment V 1 Apprenticeship V 1 Establishment 1 Establishment Establishment Communication V 1 Employment V 1 Apprenticeship V 1 Establishment 1 Establishment Establishment List Profilerion By erences • Establishment Name ts Authority of India Communication V 1 Back Graduate ARCHITECTURE AUTOMOBILE ENGINEERING, CIVIL ENGINEERING, COMPUTER SCIENCE AND ENGINEERING ELCETRICAL AND ELECTRONICS ENGINEERING ELCETRICAL AND ELECTRONICS ENGINEERING ELECTRICAL AND ELECTRONICS Graduate MECHANICAL ENGINEERING (AUTO) Central NORTHERN REGION Graduate ACCOUNTS & AUDITAERONAUTICAL ENGINEERING ACCHITECTURE AUTOMOBILE ENGINEERING ACCHITECTURE AUTOMOBILE ENGINEERING (AUTO) Central NORTHERN REGION Graduate ACCOUNTS & AUDITAERONAUTICAL ENGINEERING COMPUTER SCIENCE AND ENGINEERING ACCHITECTURE AUTOMOBILE ENGINEERING COMPUTER SCIENCE AND ENGINEERING ACCHITECTURE AUDITAERONAUTICAL ENGINEERING COMPUTER SCIENCE AND ENGINEERING COMPUTER SCIENCE AND ENGINEERING ELECTRICAL ENGINEERING COMPUTER SCIENCE AND ENGINEERING COMPUTER SCIENCE AND ENGINEERING ACCHITECTURE AUDITAERONAUTICAL ENGINEERING COMPUTER SCIENCE AND ENGINEERING COMPUTER SCIENCE AND ENGINEERING ELECTRICAL ENGINEERING ELECTRONICS	Instituted by Board of Apprenticeship Training / Practical Training Ministry of Education, Government of India Communication V Employment V Apprenticeship V Establishment Requests V Establishment Communication V Employment V Establishment List Communication Province Reset Back Graduate Architecture Automobile EngineEring CML EngineEring COMPUTER Science AND EngineEring Communication EngineEring Communication Technology Mechanical EngineEring Communication EngineEring Audit Apprentice Automobile Graduate Mechanical EngineEring (Auto) Central Northern Punjab Region Delhi Graduate Account's & AuditAeronautical EngineEring Communication EngineEring Communi	Instituted by Board of Apprenticeship Training / Practical Training Ministry of Education, Government of India	

4. Among the Search criterion options select Establishment Name, type AIRPORTS AUTHORITY OF INDIA and click on option "Search".

5. Once you click on "Search" below page appears listing current openings in AIRPORTS

AUTHORITY OF INDIA. **Click on Establishment name "AIRPORTS AUTHORITY OF INDIA"** (First column) & Region-**Eastern REGION** and Select **"Apply"** button given at the page.

6. Once you click on "Apply" button a message appears as given below "Successfully applied for the training position. Based on availability, you will be contacted by the Establishment".

For detailed information, visit link shown below: <u>http://mhrdnats.gov.in/sites/</u><u>default/files/NATS_User_Manual_Student_Enrol.pdf.</u>

Annexure III

THE APPRENTICESHIP PORTAL

The Apprenticeship Portal is a website of the Central Government for exchange of information on Apprenticeship. The public view gives you access to information on Apprenticeship Opportunities Posted by Companies, Registered Candidates, and Apprenticeship Guidelines.

The Candidates can access information such as available Apprenticeship Opportunities on the basis of the Search Parameters like State, District, Sector and Trade, Organization and so on. To apply against available apprenticeship opportunities, it is mandatory for you register on the portal. The steps for registration are as follows:

Note: The fields marked in * are mandatory.

SKILL INDIA PORTAL FOR OPTIONAL TRADES (NSDC PORTAL)

HTTPS://APPRENTICESHIPINDIA.ORG

A candidate can enroll himself/herself with designated trades for engagement as an apprentice in an organization.

1. CANDIDATE REGISTRATION

Click on the "Register" button the top toolbar and select the option Candidate.



A **Short Registration Form** will open (as shown below). You would be required to fill your Basic, Family and Contact details and click continue.

Note: Please enter a valid email ID as the activation link will be send through a mail to that ID. Also, remember the password and you will use it to login to your account on the Apprenticeship Portal.

Candidate Registration

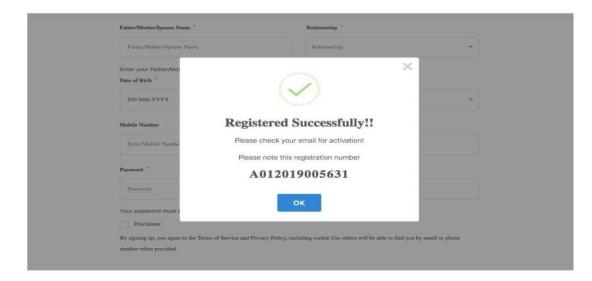
Personal Details

Name *

Please enter your name as given in your Aadhaar, PAN, or any	other valid covernment ID
Father/Mother/Spouse Name	Relationship *
Enter name	Relationship
Please enter name of your father, mother or spouse as given in ary of their valid government ID	Choose the relationship with apprentice among father, mother or spouse
ate of Birth *	Gender *
DD-MM-YYYY	Select Gender 👻
noose your date of birth as given in your valid date of birth oof document obile Number *	Alternate Mobile Number
Enter Mobile Number	Enter Alternate Mobile Number
ease enter a valid mobile number nail ID *	
Enter Email ID	
ease enter your valid e-mail ID. This will be your login ID on prenticeship Portal and the portal will send an email to this for activating your Apprenticeship account	
Password *	Confirm Password *
Enter Password	Confirm Password
Enter a password. You shall use this password to login to Apprenticeship Portal after your account activation	This password should match with the Password given earlie <u>Terms</u> ", <u>"Privacy Policy</u> " and <u>"Disclaimer"</u> , and understand that by intract

After filling the required details you have to click on submit (encircled above).

A dialog Box with the **Registration number** will notify your account creation after which you will receive an activation Email on the registered Email Address.

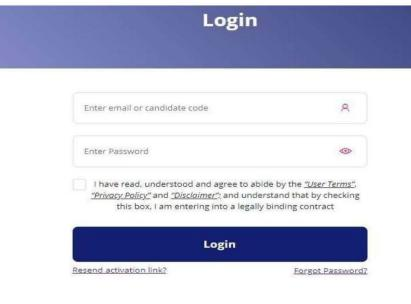


On the Email, click the 'Activate' button (as shown in the image below).

	Apprenticeship Portal
	Dear ananya,
Reply all 💙	🛅 Delete Junk 🛩 🚥
	Please note this number for all communications
	Please Activate your Account
	Activate
	Thank you for using our application!
	Regards,
	Apprenticeship Portal
	If you're having trouble clicking the "Activate" button, copy and paste the URL below into your web browser: <u>https://apprenticeshipindia.org/activate/5c4df58f44f7d76386684f82</u> /LLtgmuVvCX7se3ppN8hFzw5upmNT6S

2. LOGIN

Once you click on the Activate Button, the screen will automatically **redirect you to the Login page** (see below) where you type your registered **Email ID/Registration Number and Password** (the email ID and Password are the same you mentioned during registration) to login.



3. PROFILE COMPLETION

Once Logged In, you will have to click on the button **'Complete Your Profile'** (encircled below). You will not be able to apply to any Apprenticeship Opportunity without completing your profile.

	Home	Apprenticeship Opportunities Train	ing Providers(BTP) 🗸 TPA Complete You	r Profile
Dashboard		Candidates Dashboard		
A Profile				
Contracts				
Applications				
Invitations				~
Bank Details		0 Contracts	0 Applications	1 Invitations Received
Log Out		contracts	Appreations	miniations received

Start by clicking the 'Edit' button (encircled below) to add your "About Me" and Contact Details.

\sim					
About Me 🗹 Edit)			Candidate C	Overview
~				2	Gender
Registration Number	A012019005632	Name	Ananya	0	Female
Date of Birth	15-01-1982	Gender	Female		
Email	ananya.nanda@nsdcindia.org	Phone Number			Mobile Number
Category		PMKVY Number	**		
Disability	1.44	Father/Mother/Spouse Name	gautam		Email
Relationship	Father	Guardian Name	**		ananya.nanda@nsdcindia.org
Guardian Relationship	24	Candidate Signature	<u></u>		
Contact Details					
Address Line 1		Address Line 2			
City		Pin code	75)		
State	16.00	District			

On clicking the 'Edit' button, the following screen will emerge. The fields marked in '*' are mandatory.

	Home	Apprenticeship Opportunities Training Provide	ers(BTP) 🗸 TPA	Complete Your Profile
< back to profile		Basic Details		
		Email		Mobile Number
		ananya.nanda@nsdcindia.org		Enter Number
		Gender		Has Disability
		Female	•	Ves No
		Date Of Birth *		Date Of Birth Document *
		15/01/1982		Choose file No file chosen
				Please upload only (jpeg, jpg, png, pdf) files Maximum 4MB only allowed
		Father/Mother Spouse Name		Relationship *
		gautam		Father v
		Id Proof Type		Document Proof *
		Select Proof type	•	Choose file No file chosen

4. UNDERSTANDING CANDIDATE DASHBOARD

		~
0 Contracts	0 Applications	1 Invitations Received

There are 3 items on your dashboard and they are explained below:

1. Invitations Received – Some companies screen your profile and if they feel you're fit for the opportunity, they send out an invitation to you to apply to the opportunity. This section lists the number of invitations received by the candidate.

- 2. Applications: This section lists the number of Apprenticeship Opportunities you had applied to.
- **3.** Contracts: This section will show the contract you have signed with the company. Multiple companies can send you contracts; however, you will only be able to accept one.

5. 5. APPLY TO OPPORTUNITIES

You can use the option "Apprenticeship Opportunities" (encircled below) on the top toolbar to view the opportunities. You can search by keywords, for course, locations, course type, Establishment Name and so on in the 'Search Opportunities'' section.

Skill India		Set Started Apprentice:	ship Opportunities	Basic Training Providers(BTP) v	Third Party Aggregator(TPA)	Login Register > Instructional Videos > FAQ's
		Ар	prentices	hip Opportunit	ies	
+	Select Course Type	Ŷ				🝵 Clear
-	Search Course	ρ				
-	Search Locations	0	« C Prev	1 2 - Ne	xt > >	15 *
-	Search By Establishment	Name O	69118 Opport	unities		

To apply fill the details as below:

- Course type- Designated
- Search Course- COPA or Stenographer
- Establishment Name- Airports Authority of India

Computer Operator Programming Assistant

You can view the opportunity details by clicking on '**view'** button as shown below or simply click on the '**Apply'** button to apply to the opportunity of your choice.